# PHOENIX, CENTRAL AND NORTHERN ARIZONA







## **HOUSING MARKET TRENDS**

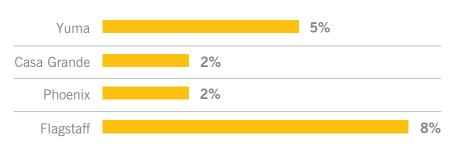
For the overall real estate market in Phoenix, Central and Northern Arizona, the Seller's Market conditions continue. The inventory of homes for sale continues to decline in 2018, while sales increased further. The shortage of listings has not been a drag on home sales, however it has contributed to a **9% increase in median price** in the Phoenix market. This has created a very competitive environment, especially at lower price points.



## PHOENIX RESIDENTIAL ACTIVE LISTING INVENTORY



## **CLOSED SALES UNITS** (% CHANGE FROM 2017)



| Area            | Active Listings* |
|-----------------|------------------|
| Yuma            | -9%              |
| Casa Grande     | -13%             |
| White Mountains | -21%             |
| Flagstaff       | -4%              |



White Mountains closed residential sales remain virtually unchanged.

Jennifer and Matt Team (520) 262-1785 | JenniferRealtor@outlook.com

<sup>\*</sup> Active Listings reflect the percent of change from June 2018 vs June 2017.

## PHOENIX MEDIAN SALES PRICE

The median price of homes in Phoenix was **\$267,000** in June 2018. Prices have exceeded the market's peak of **\$265,000** in June of 2006.



| Area            | Median Sales Price in June 2018 | % Change from June 2017 | Trend    |
|-----------------|---------------------------------|-------------------------|----------|
| Phoenix         | \$267,000                       | +9%                     |          |
| Casa Grande     | \$193,945                       | +13%                    |          |
| Yuma            | \$172,500                       | +20%                    |          |
| White Mountains | \$209,000                       | +30%                    | <b>A</b> |
| Flagstaff       | \$301,750                       | +4%                     |          |

| HOUSING CONFIDENC   | E CON | TINUES TO GROW        | ŀ   | IOME PUR | CHASE SE | NTIMENT I | NDEX |
|---|-------|-----------------------|-----|----------|----------|-----------|------|
| Americans Who Feel That:                                    |       | Change from last year | 100 |          |          |           | 90.7 |
| Now is a good time to sell                                  | 46%   | 14% 💘                 | 90  |          |          |           | 1-M  |
| Home prices will increase in the next 12 months             | 49%   | 9% 📜                  | 80  |          |          | <u> </u>  |      |
| They won't lose their jobs                                  | 78%   | 7% 📜                  | 70  |          |          |           |      |
| Their income is significantly higher than it was a year ago | 21%   | 3% ₹                  | 60  | 2012     | 2014     | 2016      | 2018 |



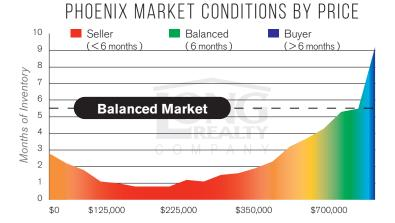
Jennifer and Matt Team (520) 262-1785 | JenniferRealtor@outlook.com

<sup>\*</sup> Source: Fannie Mae National Housing Survey, June 2018

## PHOENIX MONTHS OF INVENTORY

Phoenix is a tale of 3 markets. In the last 6 months the price boundary of the Seller's Market has expanded upwards from \$500,000 to \$700,000. In a market like this, tight inventory and high buyer demand prevails, and buyers need to move quickly and should offer competitively.

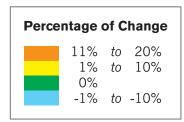
The range from \$700,000 to \$1,000,000 is a slight Seller's Market and more balanced. While we still have a Buyer's Market in homes \$1,000,000 and above, luxury home sales have increased significantly this year which has reduced Months of Inventory.

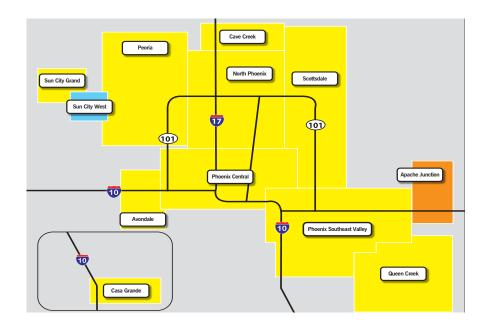


|                   | YUMA                 |                     | CASA GRANDE          |                     | WHITE MOUNTAINS      |                     | FLAGSTAFF            |                     |
|-------------------|----------------------|---------------------|----------------------|---------------------|----------------------|---------------------|----------------------|---------------------|
|                   | 3 Month<br>Trend MOI | Market<br>Condition |
| \$1-299,999       | 3.2                  | Seller              | 1.3                  | Seller              | 4.6                  | Slightly Seller     | 3.5                  | Seller              |
| \$300,000-499,999 | 6.9                  | Slightly Buyer      | 4.5                  | Slightly Seller     | 7.3                  | Slightly Buyer      | 3.5                  | Seller              |
| \$500,000-799,999 | 25.5                 | Buyer               | 7.5                  | Slightly Buyer      | 26.8                 | Buyer               | 9.2                  | Buyer               |
| + \$800,000       | 9.0                  | Buyer               | 18                   | Buyer               | 79.5                 | Buyer               | 16.8                 | Buyer               |

## YEAR OVER YEAR CHANGE IN CLOSED HOME SALES

Many areas of metro Phoenix experienced a growth in home sales between 7/1/17-6/30/18 versus 7/1/16-6/30/17. Some outlying areas saw a slight decrease. Market conditions can vary considerably by location and price.







Jennifer and Matt Team (520) 262-1785 | JenniferRealtor@outlook.com

### PHOENIX LUXURY HOUSING TRENDS

Phoenix is seeing a great increase in luxury sales in 2018. Closed sales are up 30% and there is a 28% increase in the number of new sales contracts written, which should be a leading indicator for further increase in luxury closed sales the second half of 2018.







Slightly Buyers Market (Jan-Jun 2018 vs Jan-Jun 2017)



## Global Trends in Luxury Real Estate





#### **INVENTORY HIGHS AND LOWS**

For the first time, the high-end market in the U.S. has begun to feel the trend around inventory pressure that we have seen at lower price points for the last few years. Markets like San Francisco are facing significant and in some places historic inventory lows, yet other markets, like Tucson and Phoenix have a plethora of inventory, although much of it is dated or simply not up to the standards of today's buyer. TAKEAWAY: Sellers that recognize the opportunity to renovate or reduce their prices in the latter markets are having the most success.



#### LIFESTYLE FEATURES

Today's affluent buyers seek features that make a home eco-friendly and save energy. Recently, there has been an emergence in interest in adaptations for housing and caring for aging adults. These trends are evident on a global basis. TAKEAWAY: As globalization increases, our similarities are becoming closer than our differences.



#### **DEMAND IN THE HIGH-END**

Globally the luxury market continues to show high interest from many buyers in the USD \$1 million or more class, quite simply because they can afford it. Worldwide, the reasons for buying are fairly consistent: Improve quality of life, financial investments, change of scenery, looking to downsize and looking to upsize. TAKEAWAY: Buyers see luxury real estate purchases as a reflection of their personal achievement.



Jennifer and Matt Team (520) 262-1785 | JenniferRealtor@outlook.com

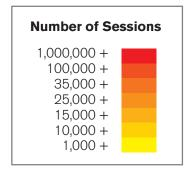
# **COMMUNITY GROWTH AND ACCOLADES**

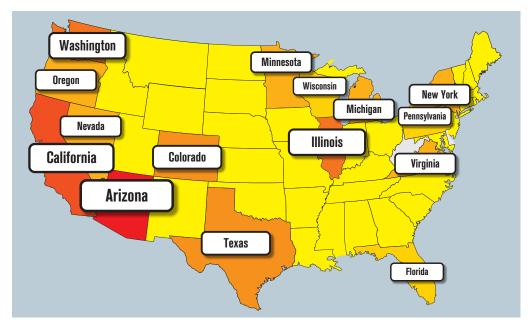
## WHERE ARE BUYERS COMING FROM?

Buyer interest in Arizona comes from across the country. California, the pacific northwest, upper Midwest, Texas, other southwest states and the northeast all show strong interest in Arizona real estate.

## U.S. WFBSITE TRAFFIC FOR ALL PRICE RANGES

This map represents which states visited LongRealty.com the most in 2018.





Source: Google Analytics (7/10/2018)

## WHY ARE THEY COMING TO ARIZONA?

In 2018, Phoenix ranked:













Jennifer and Matt Team (520) 262-1785 | JenniferRealtor@outlook.com

# **ROSEY'S MARKET INSIGHTS**

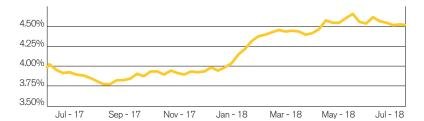


Rosey Koberlein, Long Companies CEO

Seller's markets—such as the one we're in now, where demand exceeds available listings—are great, if you're a seller. For buyers, not so much. But when interest rates are rising—as they are now—opportunities exist on both sides of the transaction for those who are prepared to act promptly. As CEO of a major real-estate brokerage, it's my business to help buyers and sellers with their transactions. It's also my business to pay close attention to market trends. And the story those trends tell is clear: Home prices and mortgage-interest rates are both rising. At the same time, strong demand—and hesitating sellers—is shrinking the inventory of available properties.

## COSTS OF DELAYING HOME PURCHASE IN A SELLER'S MARKET:

- 1. Dream house could be sold to someone else
- 2. Purchase price could be higher
- 3. Interest rate on your mortgage could be higher
- 4. Missed opportunity for increasing home value and equity



Freddie Mac's Mortgage Rate Trend predicts "Mortgage Rates Move Up to Highest Level in Seven Years." That was when rates were around 4.61 percent for a 30-year loan.

| Projected<br>Interest<br>Rate | Monthly<br>Mortgage<br>Payment for<br>\$250,000<br>Loan | Cost of Waiting<br>per month for<br>every \$250,000<br>you borrow |
|-------------------------------|---|---|
| 4.4%                          | \$1,251.90  | -   |
| 4.5%                          | \$1,266.71  | \$14.81   |
| 4.6%                          | \$1,281.61  | \$29.71   |
| 4.9%                          | \$1,326.82  | \$74.92   |
| 5.1%                          | \$1,357.37  | \$105.47  |

In addition to a projected increase in mortgage rates, NAR predicts Arizona home prices to rise another 4% to 5% over the next year.

## **MARKET INSIGHTS SUMMARY**

Common wisdom says rising mortgage rates will push buyers out of the market, reducing demand and forcing down home prices. But it doesn't always work that way. In a strong economy, Freddie Mac points out, rising mortgage rates actually increase demand as many shoppers become buyers, eager to lock in the lower rate. Meanwhile, the same report notes, prospective sellers are more likely to de-list their homes as rates rise, because most home sales are tied to a new purchase, and would-be sellers stand to lose the below-market rate they currently enjoy.

Rising rates, rising prices, shrinking inventory, reduced equity growth—it's not a pretty picture for buyers who wait too long. Here's my advice. If you're in the market to buy a home, do it now. You'll avoid further cost increases, and you'll benefit more as your home's value grows. And if you're a seller, list your property now, while demand is high. It is, after all, a seller's market.

