

# 2023 Mid-Year Housing Trends Phoenix and Central Arizona

An increase in mortgage rates over the past year has moderated both the number of buyers purchasing homes and homeowners listing their property for sale. This reduction in available listing inventory (from the end of 2022) has helped home prices rebound from highs in mid 2022 in our local markets

A BERKSHIRE HATHAWAY AFFILIATE

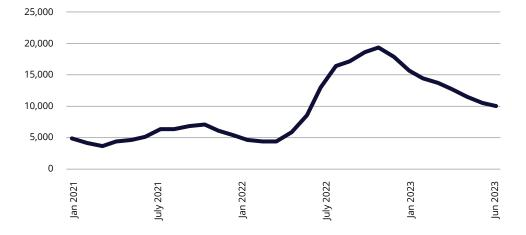


TID % Change vs 2022				
Phoenix Area	↓	-23%		
Florence/Coolidge	↓	-30%		
Casa Grande	↓	-31%		
Chandler	↓	-25%		
Gilbert	↓	-24%		
Mesa	↓	-21%		
Tempe	↓	-35%		
Surprise	↓	-13%		
Sun City	↓	-23%		
Sun City West	↓	-15%		
Scottsdale	↓	-22%		
Glendale	Ŧ	-24%		

VTD % Change vs 2021

Jun 2023 % Cha	nge	vs Jun 2022
Phoenix Area	Ŧ	-23%
Florence/Coolidge	1	+28%
Casa Grande	1	+45%
Chandler	Ŧ	-68%
Gilbert	+	-47%
Mesa	Ŧ	-24%
Tempe	Ŧ	-40%
Surprise	1	+8%
Sun City	+	no change
Sun City West	<b>↓</b>	-10%
Scottsdale	Ŧ	-9%
Glendale	Ŧ	-45%

Active Residential Inventory — Phoenix

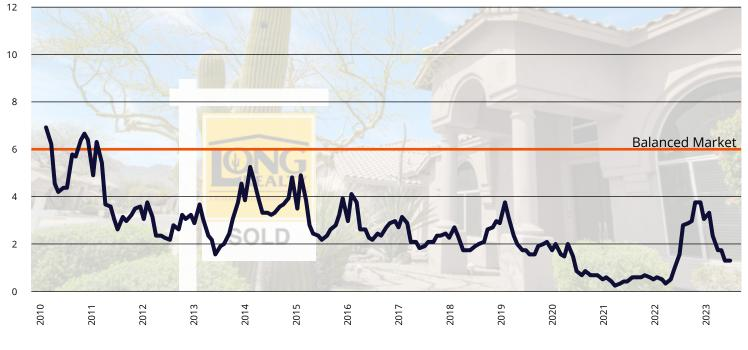


#### New Listings — Phoenix Residential 2022 2023 14,000 12,000 10,000 8,000 6,000 4.000 2,000 0 Jan Feb Mar Apr May lun Ξ Aug Sep т О Nov Dec

#### YTD % Change vs 2022

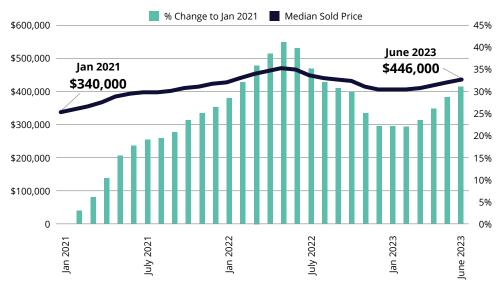
Phoenix Area	+	-39%
Florence/Coolidge	+	-32%
Casa Grande	<b>↓</b>	-21%
Chandler	<b>↓</b>	-42%
Gilbert	+	-39%
Mesa	<b>↓</b>	-30%
Tempe	<b>↓</b>	-41%
Surprise	Ŧ	-16%
Sun City	Ŧ	-26%
Sun City West	<b>↓</b>	-18%
Scottsdale	Ŧ	-25%
Glendale	+	-35%

Statistics based on information obtained from ARMLS on 07/07/2023 using TrendGraphix software. Information is believed to be reliable, but not guaranteed.



## Months of Inventory — Phoenix Metro Residential

### Median Home Sold Price Trends — Phoenix Area



#### Jun 2023 % Change vs Jun 2022 Τ Phoenix Area -6% Florence/Coolidge -13% Casa Grande -12% Chandler -3% Gilbert -5% Mesa -5% Tempe +8% Surprise -5% Sun City -16% Sun City West -11% Scottsdale -7% Glendale -7%

## Curious about what this means for your real estate goals?

Market conditions can vary for each neighborhood and community, so please reach out for the most current information and guidance for your area.



Jonna Sotelo Douglas (520) 906-1561 | j@JonnaSellsAZ.com

#### Long Realty Company

Statistics based on information obtained from ARMLS on 07/07/2023 using TrendGraphix software. Information is believed to be reliable, but not guaranteed.

Buyer's Market

Seller's Market